SPECIAL REPORT

Population Age Structure and Its Relation to Civil Conflict: A Graphic Metric

Recent studies suggest that a large "youth bulge"—a youthful population age structure—can increase the risk of the onset of civil conflict and political violence (Urdal, 2006, Cincotta et al., 2003). These studies exclude states with a recent history of civil conflict, reasoning that they are already highly vulnerable to persistent and re-emerging violence (Collier et al., 2002). Can these two quantifiable variables—population age structure and recent history of civil unrest—be used to project risks of civil conflict a decade into the future?

We conducted separate analyses of three decades—the 1970s, 1980s, and 1990s—using the UCDP/PRIO Armed Conflict Dataset, which identifies conflicts with at least 25 battlerelated deaths per year (Gleditsch et al., 2002; UCDP/PRIO, 2006) and age-structural data from the UN Population Division (2005). Countries with average immigration or emigration rates exceeding 0.5 percent between 1970 and 2000 were removed, as were the five most populous countries (China, India, Indonesia, USSR/Russia, and the United States) and countries with populations less than 100,000.

Findings

• Of all countries that experienced civil conflict during the last five years of the prior decade, 76 percent experienced civil conflict for at least one year during the following decade. **Conclusion: Three-fourths of all countries with recent conflict will likely**

experience conflict in the next decade.

- Of countries without recent civil conflict, 24 percent of all states with more than 60 percent of their population under 30 years of age (i.e., a young age structure) experienced at least one incident of civil conflict during the following decade. Among countries with less than 60 percent under 30 years of age, just 7 percent experienced civil conflict. **Conclusion: One-fourth of all non-conflict countries with young age structures will likely experience a new civil conflict during the next decade.**
- About 86 percent of all countries that experienced a *new* outbreak of civil conflict had age structures with 60 percent or more of the population younger than 30 years of age. Although country age structures in many regions matured between 1970 and 1999, this "outbreak benchmark" remained virtually constant. **Conclusion: This "60-percent-under-30" benchmark could serve as a means to identify and track a state's demographic risks of civil conflict (see figures below).**

Policy Implications

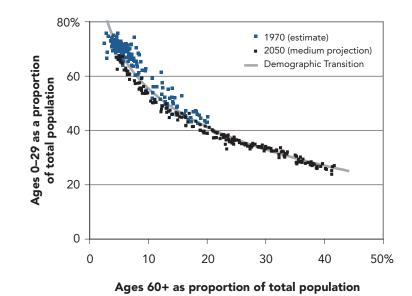
If these relationships accurately reflect some of the risk factors of civil conflict, future risks could be reduced by (a) supporting sustained efforts to mediate incipient civil conflicts; and (b) by supporting programs and policies that promote advancement along the path of the demographic transition in countries with young age structures.

RICHARD P. CINCOTTA and ELIZABETH LEAHY

Richard P. Cincotta is a demographer and consultant whose research has focused on the course of the demographic transition and on patterns of human migration. His published work strives to characterize these trends and their relationships to natural resource dynamics, to human health trends, and to the political stability and legitimacy of states.

Elizabeth Leahy is a research assistant at Population Action International (PAI), where she researches international demographic trends and policy. She is the author of *The Shape of Things to Come: Why Age Structure Matters to a Safer, More Equitable World* (PAI, 2007). She is a graduate student in international affairs at George Washington University.

55



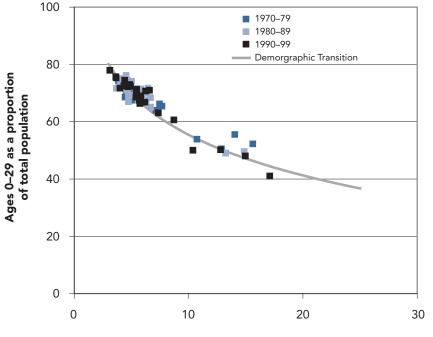


try's position, plotted in terms of the most mature (aged 60+ years) and least mature (aged 0 to 29 years) segments of the population. The demographic transition function (y = -20.47Ln(x) + 102.59) plots the average path of expected maturation of population age structures during the course of the demographic transition the change from high birth/high death rates to low birth/low death rates.

Each point represents a coun-

Figure 2: Distribution of Outbreaks of Civil Conflict, 1970-1999

The distribution of outbreaks of civil conflict (in countries without recent conflict) along the path of the demographic transition during three decades of analysis: 1970-79, 1980-89, 1990-99. Note the clustering of outbreaks in the region of youthful age structures.



Ages 60+ as proportion of total population

56

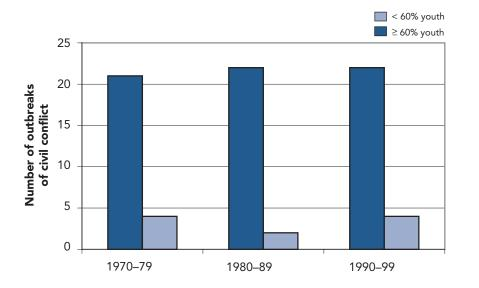
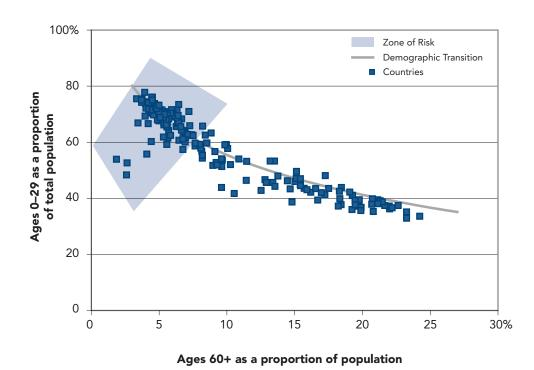


Figure 3: Number of Outbreaks of Civil Conflict by Age Structure, 1970-1999

The ratio between the number of countries that experienced outbreaks of civil conflict on the younger side of the outbreak benchmark—where 60 percent of the population is under age 30—ranged from 11:1 (1980-89) to 5.25:1 (1970-79).

Figure 4: Countries With Age-Structural Risks, 2005



The zone of greatest concentration of outbreaks of civil conflict is shaded, and lies among age structures that are younger than the outbreak benchmark where 60 percent of the adult population is below the age of 30 years. Country positions on this graph are for 2005 (according to data from the UN Population Division, 2005). The majority of states in this zone are in sub-Saharan Africa and western Asia.

57

Countries With Very Young and Youthful Age Structures, 2005

Swaziland Zimbabwe Uganda Rwanda Zambia Lesotho Kenya São Tomé and Principe Burundi Mali Yemen **Burkina Faso** Botswana Eritrea Malawi Liberia Niger Democratic Republic of the Congo

Angola Congo United Republic of Tanzania Haiti Cape Verde Côte d'Ivoire Senegal Nigeria Arab Republic Syrian Chad Togo **Central African Republic** Nicaragua Cameroon Comoros **Maldives** Benin

Ethiopia Mozambique Solomon Islands Guinea-Bissau **Timor-Leste** Afghanistan Iran **Palestinian Territories** Guatemala Namibia Tajikistan Somalia Ghana Honduras Madagascar Iraq Djibouti **Equatorial Guinea** Laos

Micronesia Mauritania Gabon Bhutan Oman Pakistan Cambodia Belize Guinea Sudan Libya Papua New Guinea Jordan Vanuatu Nepal Sierra Leone Algeria Mongolia Paraguay

Uzbekistan Philippines Bangladesh Tonga Gambia Turkmenistan Egypt Bolivia El Salvador Saudi Arabia Dominican Republic Morocco South Africa Kyrgyzstan Peru Samoa Fiji

References

Cincotta, Richard P., Robert Engelman, & Daniele Anastasion. (2003). The security demographic: Population and civil conflict after the cold war.
Washington, DC: Population Action International.
Collier, Paul, Anke Hoeffler, & Mans Söderbom. (2001). On the duration of civil war. Washington, DC: World Bank Development Research Group.
Gleditsch, Nils Petter, Peter Wallensteen, Mikael Eriksson, Margareta Sollenberg, & Håvard Strand (2002). "Armed conflict 1946-2001: A new dataset." *Journal of Peace Research 39*(5), 615-637. UN Population Division. (2005). *World population*

prospects: 2004 revision. New York: United Nations. Uppsala Conflict Data Program (UCDP) &

International Peace Research Institute, Oslo (PRIO). (2006). UCDP/PRIO Armed Conflict Dataset codebook: Version 4-2006. Oslo, Norway: UCDP & PRIO.

Urdal, Henrik. (2006). "A clash of generations? Youth bulges and political violence." *International Studies Quarterly 50*, 607-629.

58

ECSP REPORT • ISSUE 12